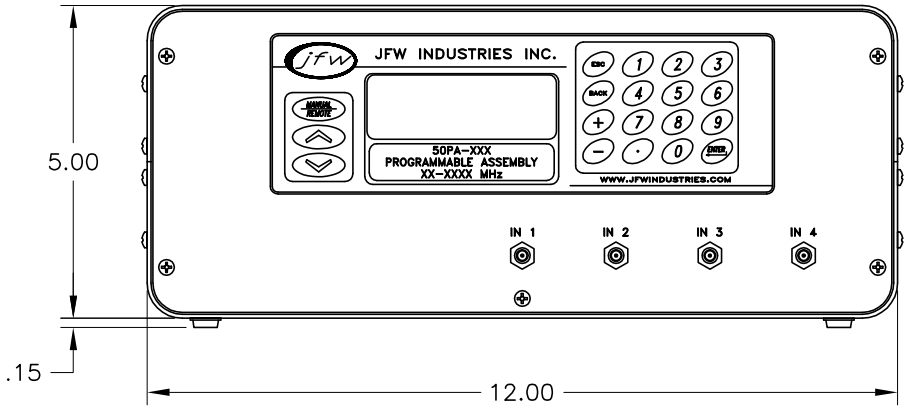

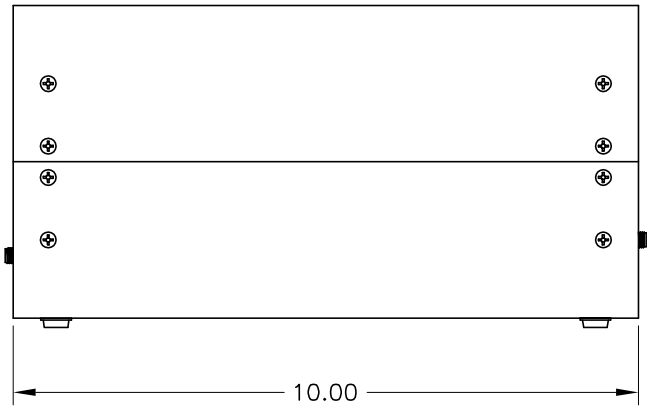

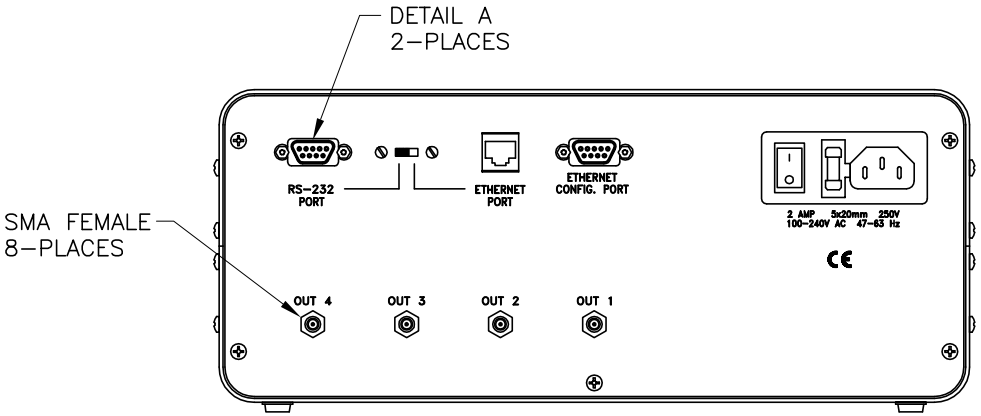

REAR VIEW

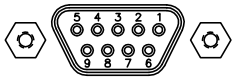

DETAIL A
DE-9S

PIN	FUNCTION
1	CHASSIS GROUND
2	RECEIVED DATA
3	TRANSMITTED DATA
4	NO CONNECTION
5	SIGNAL GROUND
6	NO CONNECTION
7	NO CONNECTION
8	NO CONNECTION
9	NO CONNECTION

REV	ECN	DATE	BY	APPR
–	ISSUED	3-4-10	DCK	CLK

JFW INDUSTRIES, INC.
www.jfwindustries.com PH: 317-887-1340

MATERIAL: ALUMINUM ALLOY
PROPRIETARY INFORMATION

FINISH: CASE: BLACK PAINT / FRONT & REAR: GRAY PAINT
ALL SURFACES ARE TO BE FREE OF BURRS, PITS, & SCRATCHES

MODEL: 50PA-XXX
SCALE: 1/2
TOLERANCES: .XX±.010 .XXX±.005 XX°±.5°

DESCRIPTION: PROGRAMMABLE ATTENUATOR ASSEMBLY
DWG #: 092-6480